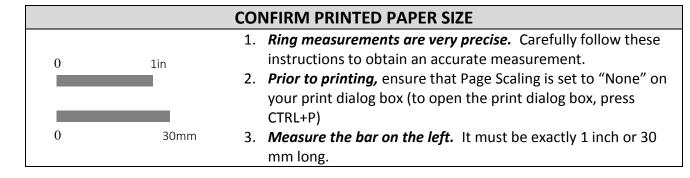
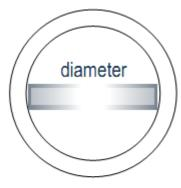
$diamonds.{\scriptstyle co.nz}$

HOW TO DETERMINE YOUR RING SIZE

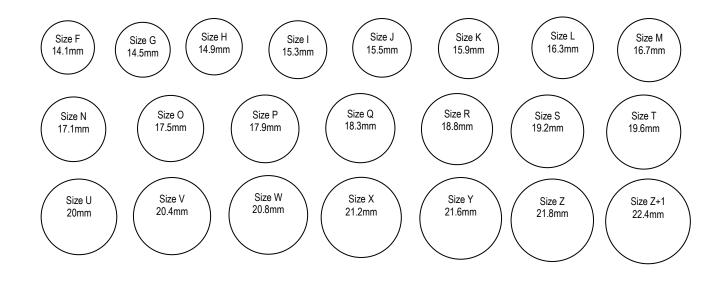


MEASURE CURRENT RING

- 1. Select a ring that properly fits the finger.
- Place the ring over the circles below, matching the inside edge of the ring to the circle nearest in size. This measurement refers to the diameter of the ring.
- 3. If the ring falls between two sizes, order the larger size.



MEASUREMENTS MATCH THE INSIDE EDGE OF THE RING



For Assistance Please Call 0800 88 88 37